








SIF 2.0: SDG Indicators Ready Reckoner

Finance Department

Planning & Convergence Department Government of Odisha



Odisha is Committed to Achieving SDGs-2030

































































































































































OSIF 2.0: SDG Indicators Ready Reckoner

Abstract

Finance Department



Goal	1 Kon Ja∯∳e Î	2 %	3 ≅‱e -/√ ↓	5∰ ©	**************************************	90000000 R	1015203	1120040	12 ::::::::::::::::::::::::::::::::::::	15 %30 	165543 <u>¥</u>	17 #4##
No. of Targets	7	2	1	1	6	4	3	1	1	1	1	3
No. of Indicators	7	2	1	1	11	4	4	1	1	1	2	4

OSIF 2.0: SDG Indicators Ready Reckoner

© Copyright 2023 Government of Odisha

Published by

Planning & Convergence Department Government of Odisha

All rights reserved. No part of this publication may be reproduced, stored or transmitted in any format by any means without the prior permission of the Government of Odisha

Prepared by

SDG Cell, Planning & Convergence Department Government of Odisha, Bhubaneswar

End poverty in all its forms everywhere



Target/ Indicator No.	OSIF Indicator	Type of Indicator	Data Source	Periodicity	Lead Department(s)	Aligned Department(s)
1.1	By 2030, eradicate extreme povert than \$1.25 a day	y for all people	e everywhere, cu	rrently measured	l as people living	on less
1.1.1	Percentage of population living below the poverty line	ос	NITI Aayog (Tendulkar Committee Estimates, 2013)	Non- periodic	All Departments	P&C (DE&S)
1.2	By 2030, reduce at least by half the dimensions according to national c		men, women an	d children of all	ages living in pov	verty in all its
1.2.1.s	Percentage of population who are multidimensionally poor as per National Multidimensional Poverty Index (MPI) Report	ос	NITI Aayog (MPI Report)	Non- periodic	H&FW W&CD ST&SC Devt. FS&CW S&ME PR&DW H&UD Energy Finance	P&C (DE&S)
1.3	Implement nationally appropriate achieve substantial coverage of th			neasures for all,	including floors,	and by 2030
1.3.4	Percentage of Self Help Groups (SHGs) availed institutional finance and community financial support	ОР	Department Data	Annual	MS	Finance
1.4	By 2030, ensure that all men and w resources, as well as access to bas inheritance, natural resources, app	ic services, ow	nership and cont	rol over land and	d other forms of p	oroperty,
1.4.6.s	Percentage of Gram Panchayats having brick & mortar bank branches	ОР	State Level Bankers' Committee (SLBC)	Annual	Finance	
1.5	By 2030, build the resilience of the vulnerability to climate–related extensions disasters					
1.5.2.s	Percentage of compensation released to Next of Kin (NoK) of the (i) Deceased (ii) Affected persons to claims received under National Disaster Response Force (NDRF), State Disaster Response Force (SDRF) and Chief Minister's Relief Fund (CMRF)	ОР	Department Data	Annual	R&DM (SRC)	Finance
1.a	Ensure significant mobilization of re cooperation, in order to provide ac developed countries, to implement	lequate and p	redictable mean	s for developing	countries, in par	•

Target/ Indicator No.	OSIF Indicator	Type of Indicator	Data Source	Periodicity	Lead Department(s)	Aligned Department(s)		
1.a.1.s	Proportion of expenditure made under Goal 1 of SDG Budget to total state government expenditure	ОР	State Budget	Annual	Finance	All Departments		
1.b	Create sound policy frameworks at the national, regional and international levels, based on pro-poor and gender-sensitive development strategies, to support accelerated investment in poverty eradication actions							
1.b.1	Proportion of expenditure made under Gender Budget to total state government expenditure	ОР	State Budget	Annual	Finance W&CD	All Departments		

End hunger, achieve food security and improved nutrition and promote sustainable agriculture



Target/ Indicator No.	OSIF Indicator	Type of Indicator	Data Source	Periodicity	Lead Department(s)	Aligned Department(s)		
2.3	By 2030, double the agricultural productivity and incomes of small–scale food producers, in particular women, indigenous peoples, family farmers, pastoralists and fishers, including through secure and equal access to land, other productive resources and inputs, knowledge, financial services, markets and opportunities for value addition and non-farm employment							
2.3.5	Ratio of institutional credit to agriculture to the total agriculture output (GVA)	ОР	A&FE/Finance/ State Income Division-DE&S	Annual	A&FE Finance	P&C (DE&S)		
2.a	Increase investment, including through enhanced international cooperation, in rural infrastructure, agricultural research and extension services, technology development and plant and livestock gene banks in order to enhance agricultural productive capacity in developing countries, in particular least developed countries							
2.a.1	Expenditure in Intellectual Property Product (R&D) as a percentage of total Gross Value Added (GVA) in agriculture and allied sectors	ОР	State Income Division-DE&S/ State Budget	Annual	A&FE FE&CC F&ARD Finance	P&C (DE&S)		

Ensure healthy lives and promote well being for all at all ages




Target/ Indicator No.	OSIF Indicator	Type of Indicator	Data Source	Periodicity	Lead Department(s)	Aligned Department(s)		
3.c	Substantially increase health financing and the recruitment, development, training and retention of the health workforce in developing countries, especially in least developed countries and small island developing States							
3.c.2	Percentage of health expenditure to total state government expenditure	ОР	State Budget	Annual	H&FW	Finance		



Target/ Indicator No.	OSIF Indicator	Type of Indicator	Data Source	Periodicity	Lead Department(s)	Aligned Department(s)		
5.a	Undertake reforms to give women equal rights to economic resources, as well as access to ownership and control over land and other forms of property, financial services, inheritance and natural resources, in accordance with national laws							
5.a.3	Percentage of women having a bank or savings account that they themselves use	ос	National Family Health Survey (NFHS)	3 years	Finance MS W&CD			

Promote sustained, inclusive and sustainable economic growth, full and productive employment and decent work for all



Target/ Indicator No.	OSIF Indicator	Type of Indicator	Data Source	Periodicity	Lead Department(s)	Aligned Department(s)			
8.1	Sustain per capita economic growth in accordance with national circumstances and, in particular, at least 7 percent gross domestic product growth per annum in the least developed countries								
8.1.1	Annual growth rate of Gross State Domestic Product (GSDP) (adjusted to price changes) per capita	ос	State Income Division – DE&S	Annual	All Departments	P&C (DE&S)			
8.2	Achieve higher levels of economic productivity through diversification, technological upgrading and innovation, including through a focus on high value added and labour-intensive sectors								
8.2.1	Annual growth rate of Gross State Domestic Product (GSDP) per employed person	OC	State Income Division – DE&S	Annual	All Departments	P&C (DE&S)			
8.2.4.s	Annual growth in services sector	ос	State Income Division - DE&S	Annual	All Departments	P&C (DE&S)			
8.3	Promote development-oriented po creativity and innovation, and ence enterprises, including through acce	ourage the for	malization and g			•			
8.3.1	Percentage of workers engaged in informal sector (proprietary and partnership) enterprises among workers engaged in non-agriculture sector	ос	Periodic Labour Force Survey (PLFS)	Annual	L&ESI All Departments	P&C (DE&S)			
8.3.3	Outstanding credit growth to Micro, Small & Medium Enterprises (MSMEs)	ОР	State Level Bankers' Committee (SLBC)	Annual	MSME	Finance			
8.3.4	Percentage of Micro, Small & Medium Enterprises (MSMEs) credit linked under various government schemes	OP	Department Data	Annual	MSME	Finance			

Target/ Indicator No.	OSIF Indicator	Type of Indicator	Data Source	Periodicity	Lead Department(s)	Aligned Department(s)		
8.5	By 2030, achieve full and productive employment and decent work for all women and men, including for young people and persons with disabilities, and equal pay for work of equal value							
8.5.1	Unemployment rate	ос	Periodic Labour Force Survey (PLFS)	Annual	All Departments	P&C (DE&S)		
8.5.2	Worker Population Ratio (WPR) among male and female	ос	Periodic Labour Force Survey (PLFS)	Annual	All Departments	P&C (DE&S)		
8.6	By 2020, substantially reduce the proportion of youth not in employment, education or training							
8.6.1	Unemployment rate for youth (15–29 years)	ос	Periodic Labour Force Survey (PLFS)	Annual	All Departments	P&C (DE&S)		
8.10	Strengthen the capacity of domes and financial services for all	tic financial ins	stitutions to enco	urage and expa	nd access to ban	king, insurance		
8.10.1	Number of banking outlets per 1,00,000 population	ОР	State Level Bankers' Committee (SLBC)	Annual	Finance			
8.10.2	Number of ATMs per 1,00,000 population	ОР	State Level Bankers' Committee (SLBC)	Annual	Finance			

Build resilient infrastructure, promote inclusive and sustainable industrialization and foster innovation



Target/ Indicator No.	OSIF Indicator	Type of Indicator	Data Source	Periodicity	Lead Department(s)	Aligned Department(s)	
9.3	Increase the access of small-scale industrial and other enterprises, in particular in developing countries, to financial services, including affordable credit, and their integration into value chains and markets						
9.3.1	Percentage of credit flow to Micro, Small & Medium Enterprises (MSMEs) as a percentage of total adjusted net bank credit	ОР	State Level Bankers' Committee (SLBC)	Annual	MSME Finance		
9.5	Enhance scientific research, upgrade the technological capabilities of industrial sectors in all countries, in particular developing countries, including, by 2030, encouraging innovation and substantially increasing the number of research and development workers per 1 million people and public and private research and development spending						
9.5.3	Number of patents granted per 1,00,000 population	ос	Department Data	Annual	S&T Industries MSME HT&H SD&TE All Departments		
9.a	Facilitate sustainable and resilient financial, technological and technideveloping countries and small isla	cal support to	African countries				

Target/ Indicator No.	OSIF Indicator	Type of Indicator	Data Source	Periodicity	Lead Department(s)	Aligned Department(s)	
9.a.1.s	Percentage of capital outlay on infrastructure development to total state government expenditure	ОР	State Budget	Annual	Finance All Departments		
9.b	Support domestic technology development, research and innovation in developing countries, including by ensuring a conducive policy environment for, inter alia, industrial diversification and value addition to commodities						
9.b.1.s	Percentage of Micro, Small & Medium Enterprises (MSMEs) assisted/incentivised for diversification, modernization and bringing-in new technology	ОР	Department Data	Annual	MSME All Departments		

Reduce inequality within and among countries



Target/ Indicator No.	OSIF Indicator	Type of Indicator	Data Source	Periodicity	Lead Department(s)	Aligned Department(s)			
10.1	By 2030, progressively achieve and sustain income growth of the bottom 40 per cent of the population at a rate higher than the national average								
10.1.1	Growth rate of household expenditure per capita among the bottom 40 percent of the population	ос	National Sample Survey- Monthly Per Capita Consumer Expenditure (NSS- MPCE)	Non- Periodic	All Departments	P&C (DE&S)			
10.1.2.s	Palma ratio of household expenditure	ос	National Sample Survey- Monthly Per Capita Consumer Expenditure (NSS- MPCE)	Non- Periodic	All Departments	P&C (DE&S)			
10.3	Ensure equal opportunity and redu policies and practices and promoti	•		•		ory laws,			
10.3.1	Unemployment rate among SCs and STs	ос	Periodic Labour Force Survey (PLFS)	Annual	All Departments	ST&SC Devt. P&C (DE&S)			
10.4	Adopt policies, especially fiscal, wage and social protection policies, and progressively achieve greater equality								
10.4.1.s	Percentage of expenditure incurred for the welfare of SCs and STs	OP	State Budget	Annual	ST&SC Devt. Finance All Departments				

Make cities and human settlements inclusive, safe, resilient and sustainable



Target/ Indicator No.	OSIF Indicator	Type of Indicator	Data Source	Periodicity	Lead Department(s)	Aligned Department(s)	
11.5	By 2030, significantly reduce the number of deaths and the number of people affected and substantially decrease the direct economic losses relative to global gross domestic product caused by disasters, including water-related disasters, with a focus on protecting the poor and people in vulnerable situations						
11.5.2.s	Economic losses and damages due to disasters notified under National Disaster Response Force (NDRF)/ State Disaster Response Force (SDRF) relative to GSDP	ос	Department Data	Annual	R&DM (SRC)	Finance	

Ensure sustainable consumption and production patterns



Target/ Indicator No.	OSIF Indicator	Type of Indicator	Data Source	Periodicity	Lead Department(s)	Aligned Department(s)
12.7	Promote public procurement pract	ices that are su	ustainable, in acc	cordance with no	ational policies a	nd priorities
12.7.1.s	Percentage of annual value of goods and services procured by state government departments/ agencies from Micro, Small & Medium Enterprises (MSMEs) located in the state	ОР	Department Data	Annual	MSME	All Departments

Protect, restore and promote sustainable use of terrestrial ecosystems, sustainably manage forests, combat desertification, and halt and reverse land degradation and halt biodiversity loss



Target/ Indicator No.	OSIF Indicator	Type of Indicator	Data Source	Periodicity	Lead Department(s)	Aligned Department(s)
15.b	Mobilize significant resources from all sources and at all levels to finance sustainable forest management and provide adequate incentives to developing countries to advance such management, including for conservation and reforestation					
15.b.1	Percentage of expenditure made under Goal 15 of SDG Budget to total state government expenditure	OP	State Budget	Annual	Finance	

Promote peaceful and inclusive societies for sustainable development, provide access to justice for all and build effective, accountable and inclusive institutions at all levels





Target/ Indicator No.	OSIF Indicator	Type of Indicator	Data Source	Periodicity	Lead Department(s)	Aligned Department(s)
16.6	Develop effective, accountable and transparent institutions at all levels					
16.6.1.s	Percentage of services delivered end to end online against total services provided under Odisha Right to Public Services Act, 2012 etc.	ос	Odisha Right to Public Services Act (ORTPSA)/ Department Data	Real time	All Departments	GA&PG
16.6.3.s	Percentage of services delivered against applications received within stipulated time frame under Odisha Right to Public Services Act, 2012 etc.	ос	Odisha Right to Public Services Act (ORTPSA)/ Department Data	Real time	All Departments	GA&PG


Strengthen the means of implementation and revitalize the global partnership for sustainable Development



Target/ Indicator No.	OSIF Indicator	Type of Indicator	Data Source	Periodicity	Lead Department(s)	Aligned Department(s)
17.1	Strengthen domestic resource mobilization, including through international support to developing countries, to improve domestic capacity for tax and other revenue collection					
17.1.1	Total government revenue as a percentage of Gross State Domestic Product (GSDP)	ОР	State Income Division - DE&S/ State Budget	Annual	Finance	All Departments
17.1.2	Percentage of state budget funded by domestic taxes	ОР	State Budget	Annual	Finance	
17.3	Mobilize additional financial resources for developing countries from multiple sources					
17.3.1	Foreign Direct Investment (FDI) as a proportion of Gross State Domestic Product (GSDP)	ОР	State Income Division- DE&S/FDI Statistics, Department for Promotion of Industry and Internal Trade (DPIIT)	Annual	Finance	P&C (DE&S)
17.4	Assist developing countries in attaining long–term debt sustainability through coordinated policies aimed at fostering debt financing, debt relief and debt restructuring, as appropriate, and address the external debt of highly indebted poor countries to reduce debt distress					
17.4.1	Outstanding public debt as a proportion of Gross State Domestic Product (GSDP)	ОР	State Income Division- DE&S/State Budget	Annual	Finance	P&C (DE&S)









To know more, contact:

SDG Cell, P&C Department, Loka Seva Bhawan

E-mail: sdgcellpnc@gmail.com

Follow us: