








SIF 2.0: SDG Indicators Ready Reckoner

Revenue and Disaster Management

Department

Planning & Convergence Department Government of Odisha



Odisha is Committed to Achieving SDGs-2030

































































































































































OSIF 2.0: SDG Indicators Ready Reckoner

Abstract

Revenue & Disaster Management Department



Goal	1 Um Me rri ri	5 ETE	8 properties	9 CAPICANTAL	10 STEM 10 STEM	11252 VIII.	12 PARTY IN APPROVED	13 LHT	16 for the	17 PRIMETURES
No. of Targets	5	1	5	3	4	4	1	2	1	1
No. of Indicators	7	2	7	3	6	6	1	5	2	1

OSIF 2.0: SDG Indicators Ready Reckoner

© Copyright 2023 Government of Odisha

Published by

Planning & Convergence Department Government of Odisha

All rights reserved. No part of this publication may be reproduced, stored or transmitted in any format by any means without the prior permission of the Government of Odisha

Prepared by

SDG Cell, Planning & Convergence Department Government of Odisha, Bhubaneswar

End poverty in all its forms everywhere




Target/ Indicator No.	OSIF Indicator	Type of Indicator	Data Source	Periodicity	Lead Department(s)	Aligned Department(s)		
1.1	By 2030, eradicate extreme povert than \$1.25 a day	y for all people	e everywhere, cui	rently measured	l as people living	on less		
1.1.1	Percentage of population living below the poverty line	ос	NITI Aayog (Tendulkar Committee Estimates, 2013)	Non- periodic	All Departments	P&C (DE&S)		
1.4	By 2030, ensure that all men and w economic resources, as well as acc of property, inheritance, natural res microfinance	ess to basic se	rvices, ownership	and control ove	er land and othe	r forms		
1.4.8	Percentage of women owning a house and /or land (alone or jointly with others)	ос	National Family Health Survey (NFHS)	3 years	R&DM ST&SC Devt. PR&DW H&UD	FE&CC		
1.4.9.s	Percentage of Land titles (patta) distributed to total claims received under Recognition of Forest Rights Act (FRA), 2006	ос	Department Data	Annual	ST&SC Devt. R&DM	FE&CC		
1.5	By 2030, build the resilience of the poor and those in vulnerable situations and reduce their exposure and vulnerability to climate–related extreme events and other economic, social and environmental shocks and disasters							
1.5.1	Number of (i) Deaths (ii) Missing persons Directly affected persons attributed to disasters per 1,00,000 population	ос	Department Data	Annual	R&DM (SRC)	H&FW		
1.5.2.s	Percentage of compensation released to Next of Kin (NoK) of the (i) Deceased (ii) Affected persons to claims received under National Disaster Response Force (NDRF), State Disaster Response Force (SDRF) and Chief Minister's Relief Fund (CMRF)	ОР	Department Data	Annual	R&DM (SRC)	Finance		
1.a	Ensure significant mobilization of re cooperation, in order to provide ad developed countries, to implement	lequate and p	redictable means	s for developing	countries, in par			
1.a.1.s	Proportion of expenditure made under Goal 1 of SDG Budget to total state government expenditure	ОР	State Budget	Annual	Finance	All Departments		
1.b	Create sound policy frameworks at gender-sensitive development stro		-					
1.b.1	Proportion of expenditure made under Gender Budget to total state government expenditure	ОР	State Budget	Annual	Finance W&CD	All Departments		

Achieve gender equality and empower all women and girls



Target/ Indicator No.	OSIF Indicator	Type of Indicator	Data Source	Periodicity	Lead Department(s)	Aligned Department(s)		
5.a	Undertake reforms to give women equal rights to economic resources, as well as access to ownership and control over land and other forms of property, financial services, inheritance and natural resources, in accordance with national laws							
5.a.1	Percentage of women owning a house and/or land (alone or jointly with others) (Repeat from 1.4.8)	ОС	National Family Health Survey (NFHS)	3 years	R&DM ST&SC Devt. PR&DW H&UD	FE&CC		
5.a.2.s	Percentage of Land titles (patta) distributed to women to total claims received under Recognition of Forest Rights Act (FRA), 2006	ос	Department Data	Annual	ST&SC Devt. R&DM			

Promote sustained, inclusive and sustainable economic growth, full and productive employment and decent work for all



Target/ Indicator No.	OSIF Indicator	Type of Indicator	Data Source	Periodicity	Lead Department(s)	Aligned Department(s)				
8.1		Sustain per capita economic growth in accordance with national circumstances and, in particular, at least 7 percent gross domestic product growth per annum in the least developed countries								
8.1.1	Annual growth rate of Gross State Domestic Product (GSDP) (adjusted to price changes) per capita	ос	State Income Division - DE&S	Annual	All Departments	P&C (DE&S)				
8.2	Achieve higher levels of economic productivity through diversification, technological upgrading and innovation, including through a focus on high-value added and labour-intensive sectors									
8.2.1	Annual growth rate of Gross State Domestic Product (GSDP) per employed person	OC	State Income Division – DE&S	Annual	All Departments	P&C (DE&S)				
8.2.4.s	Annual growth in services sector	ос	State Income Division - DE&S	Annual	All Departments	P&C (DE&S)				
8.3	Promote development-oriented po creativity and innovation, and ence enterprises, including through acce	ourage the for	malization and g							
8.3.1	Percentage of workers engaged in informal sector (proprietary and partnership) enterprises among workers engaged in non-agriculture sector	ос	Periodic Labour Force Survey (PLFS)	Annual	L&ESI AII Departments	P&C (DE&S)				
8.5	By 2030, achieve full and productive people and persons with disabilities				and men, includi	ng for young				
8.5.1	Unemployment rate	ос	Periodic Labour Force Survey (PLFS)	Annual	All Departments	P&C (DE&S)				
8.5.2	Worker Population Ratio (WPR) among male and female	ос	Periodic Labour Force Survey (PLFS)	Annual	All Departments	P&C (DE&S)				

Target/ Indicator No.	OSIF Indicator	Type of Indicator	Data Source	Periodicity	Lead Department(s)	Aligned Department(s)		
8.6	By 2020, substantially reduce the proportion of youth not in employment, education or training							
8.6.1	Unemployment rate for youth (15–29 years)	ос	Periodic Labour Force Survey (PLFS)	Annual	All Departments	P&C (DE&S)		

Build resilient infrastructure, promote inclusive and sustainable industrialization and foster innovation



Target/ Indicator No.	OSIF Indicator	Type of Indicator	Data Source	Periodicity	Lead Department(s)	Aligned Department(s)			
9.5	Enhance scientific research, upgrade the technological capabilities of industrial sectors in all countries, in particular developing countries, including, by 2030, encouraging innovation and substantially increasing the number of research and development workers per 1 million people and public and private research and development spending								
9.5.3	Number of patents granted per 1,00,000 population	ос	Department Data	Annual	S&T Industries MSME HT&H SD&TE All Departments				
9.a	Facilitate sustainable and resilient financial, technological and techni developing countries and small isla	cal support to	African countries						
9.a.1.s	Percentage of capital outlay on infrastructure development to total state government expenditure	ОР	State Budget	Annual	Finance All Departments				
9.b	Support domestic technology deve ensuring a conducive policy enviro commodities								
9.b.1.s	Percentage of Micro, Small & Medium Enterprises (MSMEs) assisted/ incentivized for diversification, modernization and bringing-in new technology	ОР	Department Data	Annual	MSME All Departments				

Reduce inequality within and among countries



Target/ Indicator No.	OSIF Indicator	Type of Indicator	Data Source	Periodicity	Lead Department(s)	Aligned Department(s)		
10.1	By 2030, progressively achieve and higher than the national average	l sustain incom	e growth of the l	oottom 40 per ce	ent of the popula	tion at a rate		
10.1.1	Growth rate of household expenditure per capita among the bottom 40 percent of the population	ос	National Sample Survey- Monthly Per Capita Consumer Expenditure (NSS- MPCE)	Non- Periodic	All Departments	P&C (DE&S)		
10.1.2.s	Palma ratio of household expenditure	ос	National Sample Survey- Monthly Per Capita Consumer Expenditure (NSS- MPCE)	Non- Periodic	All Departments	P&C (DE&S)		
10.3	Ensure equal opportunity and reduce inequalities of outcome, including by eliminating discriminatory laws, policies and practices and promoting appropriate legislation, policies and action in this regard							
10.3.1	Unemployment rate among SCs and STs	ос	Periodic Labour Force Survey (PLFS)	Annual	All Departments	ST&SC Devt. P&C (DE&S)		
10.4	Adopt policies, especially fiscal, wa	age and social	protection polici	es, and progress	ively achieve gre	eater equality		
10.4.1.s	Percentage of expenditure incurred for the welfare of SCs and STs	ОР	State Budget	Annual	ST&SC Devt. Finance All Departments			
10.4.2.s	Percentage of slum dwellers provided land rights	ос	Jaga Mission- Scheme Data	Annual	H&UD R&DM			
10.7	Facilitate orderly, safe, regular and implementation of planned and we				ncluding throug	h the		
10.7.1.s	Percentage of eligible beneficiaries issued One Nation One Ration Card (ONORC)	ОР	ONORC/ Department Data	Annual	FS&CW	L&ESI R&DM H&UD E&IT		

Make cities and human settlements inclusive, safe, resilient and sustainable



Target/ Indicator No.	OSIF Indicator	Type of Indicator	Data Source	Periodicity	Lead Department(s)	Aligned Department(s)		
11.1	By 2030, ensure access for all to adequate, safe and affordable housing and basic services and upgrade slums							
11.1.7.s	Percentage of slum dwellers provided land rights (Repeat from 10.4.2.s)	ос	Jaga Mission- Scheme Data	Annual	H&UD R&DM			

Target/ Indicator No.	OSIF Indicator	Type of Indicator	Data Source	Periodicity	Lead Department(s)	Aligned Department(s)			
11.3	By 2030, enhance inclusive and sus sustainable human settlement plan				oatory, integrated	d and			
11.3.1	Percentage of Urban Local Bodies (ULBs) with approved and valid development plan/ master plan	PRO	Department Data	Annual	H&UD	R&DM E&IT			
11.3.2	Percentage of Urban Local Bodies (ULBs) with a development plan/ master plan built using Geographic Information System (GIS)	PRO	Department Data	Annual	H&UD	R&DM E&IT			
11.4	Strengthen efforts to protect and safeguard the world's cultural and natural heritage								
11.4.1	Total per capita expenditure on the preservation, protection and conservation of all cultural and natural heritage	ОР	Department Data	Annual	OLL&C Law S&ME L&ESI H&UD PR&DW R&DM P&C (DE&S)				
11.5	By 2030, significantly reduce the no decrease the direct economic losse water-related disasters, with a foc	es relative to g	lobal gross dome	estic product cau	used by disasters				
11.5.1	Number of (i) Deaths (ii) Missing persons and Directly affected persons attributed to disasters per 1,00,000 population (Repeat from 1.5.1)	ос	Department Data	Annual	R&DM (SRC)				
11.5.2.s	Economic losses and damages due to disasters notified under National Disaster Response Force (NDRF)/ State Disaster Response Force (SDRF) relative to GSDP	ос	Department Data	Annual	R&DM (SRC)	Finance			

Ensure sustainable consumption and production patterns



Target/ Indicator No.	OSIF Indicator	Type of Indicator	Data Source	Periodicity	Lead Department(s)	Aligned Department(s)		
12.7	Promote public procurement practices that are sustainable, in accordance with national policies and priorities							
12.7.1.s	Percentage of annual value of goods and services procured by state government departments/ agencies from Micro, Small & Medium Enterprises (MSMEs) located in the state	ОР	Department Data	Annual	MSME	All Departments		

Take urgent action to combat climate change and its impacts



Target/ Indicator No.	OSIF Indicator	Type of Indicator	Data Source	Periodicity	Lead Department(s)	Aligned Department(s)			
13.1	Strengthen resilience and adaptive capacity to climate–related hazards and natural disasters in all countries								
13.1.1	Total number of (i) Deaths (ii) Affected persons reported due to extreme weather events per 1,00,000 population	ос	Department Data	Annual	R&DM (SRC)	H&FW			
13.1.2.s	Percentage of farmers who sustained crop loss of 33% and above due to floods/ heavy rain/ drought	ос	Department Data	Annual	R&DM (SRC)	A&FE F&ARD FE&CC			
13.1.3.s	Percentage of houses damaged due to natural disasters per 1,00,000 households	ОС	Department Data	Annual	R&DM (SRC)	PR&DW H&UD			
13.1.4.s	Percentage of Blocks with updated disaster contingency plans	PRO	Department Data	Annual	R&DM (SRC)	PR&DW H&UD			
13.3	Improve education, awareness-raising and human and institutional capacity on climate change mitigation, adaptation, impact reduction and early warning								
13.3.1.s	Percentage of population covered under automatic early warning dissemination system	OP	Department Data	Annual	R&DM (SRC)				

Promote peaceful and inclusive societies for sustainable development, provide access to justice for all and build effective, accountable and inclusive institutions at all levels





Target/ Indicator No.	OSIF Indicator	Type of Indicator	Data Source	Periodicity	Lead Department(s)	Aligned Department(s)			
16.6	Develop effective, accountable and transparent institutions at all levels								
16.6.1.s	Percentage of services delivered end to end online against total services provided under Odisha Right to Public Services Act, 2012 etc.	ос	Odisha Right to Public Services Act (ORTPSA)/ Department Data	Real time	All Departments	GA&PG			
16.6.3.s	Percentage of services delivered against applications received within stipulated time frame under Odisha Right to Public Services Act, 2012 etc.	OC	Odisha Right to Public Services Act (ORTPSA)/ Department Data	Real time	All Departments	GA&PG			






Target/ Indicator No.	OSIF Indicator	Type of Indicator	Data Source	Periodicity	Lead Department(s)	Aligned Department(s)		
17.1	Strengthen domestic resource mobilization, including through international support to developing countries, to improve domestic capacity for tax and other revenue collection							
17.1.1	Total government revenue as a percentage of Gross State Domestic Product (GSDP)	ОР	State Income Division - DE&S/ State Budget	Annual	Finance	All Departments		









To know more, contact:

SDG Cell, P&C Department, Loka Seva Bhawan

E-mail: sdgcellpnc@gmail.com

Follow us: