








SIF 2.0: SDG Indicators Ready Reckoner

Energy Department

Planning & Convergence Department Government of Odisha



Odisha is Committed to Achieving SDGs-2030

































































































































































OSIF 2.0: SDG Indicators Ready Reckoner

Abstract

Energy Department



Goal	1 Has Î rê î dî	7 COLUMN	8 ####### 8	S HUNDER STORM	10 MODELLES	11 SEREVATIONS ABOUT TO	12 instruction of the constitution of the cons	16 19: AM Wassers Entres	17 #135
No. of Targets	5	5	6	4	3	1	2	1	1
No. of Indicators	6	16	8	5	4	2	2	2	1

OSIF 2.0: SDG Indicators Ready Reckoner

© Copyright 2023 Government of Odisha

Published by

Planning & Convergence Department Government of Odisha

All rights reserved. No part of this publication may be reproduced, stored or transmitted in any format by any means without the prior permission of the Government of Odisha

Prepared by

SDG Cell, Planning & Convergence Department Government of Odisha, Bhubaneswar

End poverty in all its forms everywhere



Target/ Indicator No.	OSIF Indicator	Type of Indicator	Data Source	Periodicity	Lead Department(s)	Aligned Department(s)
1.1	By 2030, eradicate extreme pover less than \$1.25 a day	ty for all peopl	e everywhere, cu	irrently measure	d as people livin	g on
1.1.1	Percentage of population living below the poverty line	ос	NITI Aayog (Tendulkar Committee Estimates, 2013)	Non- periodic	All Departments	P&C (DE&S)
1.2	By 2030, reduce at least by half th dimensions according to national (f men, women ar	nd children of all	ages living in po	verty in all its
1.2.1.s	Percentage of population who are multidimensionally poor as per National Multidimensional Poverty Index (MPI) Report	ос	NITI Aayog (MPI Report)	Non- periodic	H&FW W&CD ST&SC Devt. FS&CW S&ME PR&DW H&UD Energy Finance	P&C (DE&S)
1.4	By 2030, ensure that all men and veconomic resources, as well as according property, inheritance, natural resomicrofinance	cess to basic s	ervices, ownersh	ip and control ov	er land and oth	er forms of
1.4.3	Percentage of population living in households (rural & urban) with	ос	National Family Health Survey (NFHS)	3 years	Energy	
1.4.4	Percentage of households using clean fuel (Electricity, LPG, Natural gas, Biogas) for cooking	ос	National Family Health Survey (NFHS)	3 years	Energy FS&CW	
1.a	Ensure significant mobilization of r cooperation, in order to provide ad developed countries, to implement	dequate and p	redictable mean	s for developing	countries, in pa	
1.a.1.s	Proportion of expenditure made under Goal 1 of SDG Budget to total state government expenditure	ОР	State Budget	Annual	Finance	All Departments
1.b	Create sound policy frameworks a gender–sensitive development str					
1.b.1	Proportion of expenditure made under Goal 1 of SDG Budget to total state government expenditure	ОР	State Budget	Annual	Finance W&CD	All Departments

Ensure access to affordable, reliable, sustainable and modern energy for all



Target/ Indicator	OSIF	Type of	Data Source	Periodicity	Lead	Aligned		
No.	Indicator	Indicator			Department(s)	Department(s)		
7.1	By 2030, ensure universal access to	o affordable,	reliable and mode	ern energy servi	ces			
7.1.1	Percentage of population living in households with electricity (Repeat from 1.4.3)	oc	National Family Health Survey (NFHS)	3 years	Energy			
7.1.2.s	Per capita residential electricity consumption (kWh/person/year)	ОС	Department Data	Annual	Energy			
7.1.3	Percentage of households using clean fuel (Electricity, LPG, Natural Gas, Biogas) for cooking (Repeat from 1.4.4)	ос	National Family Health Survey (NFHS)	3 years	Energy FS&CW			
7.1.4.s	Interruption reliability indices - System Average Interruption Duration Index (SAIDI)/ System Average Interruption Frequency Index (SAIFI)	PRO	Department Data	Annual	Energy			
7.1.5.s	Percentage of Transmission & Distribution (T&D) losses to total electricity generated	PRO	Department Data	Annual	Energy			
7.2	By 2030, increase substantially the share of renewable energy in the global energy mix							
7.2.1	Percentage share of renewable energy in the total installed electricity generation capacity	OC	Department Data	Annual	Energy			
7.2.2	Percentage share of renewable energy in the total electricity generated	OC	Department Data	Annual	Energy			
7.3	By 2030, double the global rate of	improvement	in energy efficien	су				
7.3.1	Energy intensity measured in terms of primary energy and Gross State Domestic Product (GSDP)	ос	State Income Division – DE&S	Annual	Energy	P&C (DE&S)		
7.3.2.s	Green or Bureau of Energy Efficiency (BEE) star rated or Energy Conservation Building Code (ECBC) compliant buildings per million connected buildings (residential + commercial)	ос	Department Data	Annual	Energy			
7.3.3.s	Percentage of Designated Consumers who met/ exceeded their assigned energy saving targets under Perform, Achieve, Trade (PAT) Scheme, 2018	ОР	Department Data	Annual	Energy			
7.3.4.s	Percentage of Urban Local Bodies (ULBs) where energy efficiency methods have been implemented in street lighting	OC	Department Data	Annual	Energy			

Target/ Indicator No.	OSIF Indicator	Type of Indicator	Data Source	Periodicity	Lead Department(s)	Aligned Department(s)		
7.3.5.s	Number of energy-efficient LED bulbs and other appliances distributed per 1,000 population	ОР	Unnat Jyoti by Affordable LED for All (UJALA)/ Ama Ghare LED Light Karyakram-	Annual	Energy	PR&DW H&UD		
7.a	By 2030, enhance international cooperation to facilitate access to clean energy research and technology, including renewable energy, energy efficiency and advanced and cleaner fossil–fuel technology, and promote investment in energy infrastructure and clean energy technology							
7.a.1.s	Cumulative capacity of off-grid/ decentralized solar Photo Voltaic (PV) projects installed (solar streetlights, solar home light, solar study lamps, standalone solar pumps, solarization of existing agricultural pumps, off grid solar power plants) per capita	ОР	Data	Annual	Energy			
7.a.2.s	Buildings with net/bi-directional metering per million connected buildings (residential + commercial)	ОР	Department Data	Annual	Energy			
7.a.3.s	Percentage of obligated entities complying with their renewable purchase obligation	OP	Department Data	Annual	Energy			
7.b	By 2030, expand infrastructure and upgrade technology for supplying modern and sustainable energy services for all in developing countries, in particular least developed countries, small island developing States, and land-locked developing countries, in accordance with their respective programmes of support							
7.b.1.s	Percentage of hybrid or electric vehicles registered to total registered vehicle	ос	Department Data	Annual	C&T	Energy		

Promote sustained, inclusive and sustainable economic growth, full and productive employment and decent work for all



Target/ Indicator No.	OSIF Indicator	Type of Indicator	Data Source	Periodicity	Lead Department(s)	Aligned Department(s)			
8.1	Sustain per capita economic growth in accordance with national circumstances and, in particular, at least 7 per cent gross domestic product growth per annum in the least developed countries								
8.1.1	Annual growth rate of Gross State Domestic Product (GSDP) (adjusted to price changes) per capita	OC	State Income Division – DE&S	Annual	All Departments	P&C (DE&S)			
8.2	Achieve higher levels of economic productivity through diversification, technological upgrading and innovation, including through a focus on high-value added and labour-intensive sectors								
8.2.1	Annual growth rate of Gross State Domestic Product (GSDP) per employed person	OC	State Income Division – DE&S	Annual	All Departments	P&C (DE&S)			
8.2.4.s	Annual growth in services sector	ос	State Income Division – DE&S	Annual	All Departments	P&C (DE&S)			
8.3	Promote development-oriented policies that support productive activities, decent job creation, entrepreneurship, creativity and innovation, and encourage the formalization and growth of micro-small- and medium-sized enterprises, including through access to financial services								

Target/ Indicator No.	OSIF Indicator	Type of Indicator	Data Source	Periodicity	Lead Department(s)	Aligned Department(s)		
8.3.1	Percentage of workers engaged in informal sector (proprietary and partnership) enterprises among workers engaged in nonagriculture sector	OC	Periodic Labour Force Survey (PLFS)	Annual	L&ESI All Departments	P&C (DE&S)		
8.4	Improve progressively, through 2030, global resource efficiency in consumption and production and endeavour to decouple economic growth from environmental degradation, in accordance with the 10-Year Framework of Programmes on Sustainable Consumption and Production, with developed countries taking the lead							
8.4.1	Per capita fossil fuel consumption (petroleum products only)	OC	Indian Petroleum & Natural Gas Statistics	Annual	Energy	FS&CW		
8.5	By 2030, achieve full and production people and persons with disabilities				and men, includ	ing for young		
8.5.1	Unemployment rate	ос	Periodic Labour Force Survey (PLFS)	Annual	All Departments	P&C (DE&S)		
8.5.2	Worker Population Ratio (WPR) among male and female	ос	Periodic Labour Force Survey (PLFS)	Annual	All Departments	P&C (DE&S)		
8.6	By 2020, substantially reduce the proportion of youth not in employment, education or training							
8.6.1	Unemployment rate for youth (15-29 years)	ОС	Periodic Labour Force Survey (PLFS)	Annual	All Departments	P&C (DE&S)		

Build resilient infrastructure, promote inclusive and sustainable industrialization and foster innovation



Target/ Indicator No.	OSIF Indicator	Type of Indicator	Data Source	Periodicity	Lead Department(s)	Aligned Department(s)			
9.4	By 2030, upgrade infrastructure and retrofit industries to make them sustainable, with increased resource–use efficiency and greater adoption of clean and environmentally sound technologies and industrial processes, with all countries taking action in accordance with their respective capabilities								
9.4.1	Total CO2 emissions of power sector per unit of Gross State Domestic Product (GSDP)	OC	Department Data/ Central Electricity Authority (CEA)	Annual	Energy	P&C (DE&S)			
9.4.2	Energy use intensity of manufacturing value added	OC	State Income Division – DE&S	Annual	Energy	P&C (DE&S)			
9.5	Enhance scientific research, upgrace particular developing countries, incommender of research and development spending	luding, by 203	0, encouraging i	nnovation and s	ubstantially incre	easing the			
9.5.3	Number of patents granted per 1,00,000 population	ос	Department Data	Annual	S&T Industries MSME HT&H SD&TE All Departments				

Target/ Indicator No.	OSIF Indicator	Type of Indicator	Data Source	Periodicity	Lead Department(s)	Aligned Department(s)		
9.a	Facilitate sustainable and resilient infrastructure development in developing countries through enhanced financial, technological and technical support to African countries, least developed countries, landlocked developing countries and small island developing States							
9.a.1.s	Percentage of capital outlay on infrastructure development to total state government expenditure	ОР	State Budget	Annual	Finance All Departments			
9.b	Support domestic technology devel ensuring a conducive policy environ				•			
9.b.1.s	Percentage of Micro, Small & Medium Enterprises (MSMEs) assisted/ incentivised for diversification, modernization and bringing-in new technology	ОР	Department Data	Annual	MSME All Departments			

Reduce inequality within and among countries



Target/ Indicator	OSIF Indicator	Type of Indicator	Data Source	Periodicity	Lead Department(s)	Aligned Department(s)			
No. 10.1	By 2030, progressively achieve and sustain income growth of the bottom 40 per cent of the population at a rate higher than the national average								
10.1.1	Growth rate of household expenditure per capita among the bottom 40 percent of the population	ос	National Sample Survey -Monthly Per Capita Consumer Expenditure (NSS- MPCE)	Non- Periodic	All Departments	P&C (DE&S)			
10.1.2.s	Palma ratio of household expenditure	ос	National Sample Survey -Monthly Per Capita Consumer Expenditure (NSS- MPCE)	Non- Periodic	All Departments	P&C (DE&S)			
10.3	Ensure equal opportunity and reduce policies and practices and promotir					ory laws,			
10.3.1	Unemployment rate among SCs and STs	OC	Periodic Labour Force Survey (PLFS)	Annual	All Departments	ST&SC Devt. P&C (DE&S)			
10.4	Adopt policies, especially fiscal, wage and social protection policies, and progressively achieve greater equality								
10.4.1.s	Percentage of expenditure incurred for the welfare of SCs and STs	ос	State Budget	Annual	ST&SC Devt. Finance All Department				

Make cities and human settlements inclusive, safe, resilient and sustainable



Target/ Indicator No.	OSIF Indicator	Type of Indicator	Data Source	Periodicity	Lead Department(s)	Aligned Department(s)
11.1	By 2030, ensure access for all to ad	equate, safe a	nd affordable ho	ousing and basic	services and up	grade slums
11.1.4	Percentage of urban population living in households with electricity	ос	National Family Health Survey (NFHS)	3 years	H&UD	Energy
11.1.5	Percentage of urban households using clean fuel for cooking	OC	National Family Health Survey (NFHS)	3 years	H&UD	Energy FS&CW

Ensure sustainable consumption and production patterns



Target/ Indicator No.	OSIF Indicator	Type of Indicator	Data Source	Periodicity	Lead Department(s)	Aligned Department(s)				
12.2	By 2030, achieve the sustainable m	By 2030, achieve the sustainable management and efficient use of natural resources								
12.2.3	Per capita fossil fuel consumption (petroleum products only) (Repeat from 8.4.1)	ос	Indian Petroleum & Natural Gas Statistics	Annual	Energy	FS&CW				
12.7	Promote public procurement practic	ces that are su	stainable, in acc	cordance with no	ntional policies a	nd priorities				
12.7.1.s	Percentage of annual value of goods and services procured by state government departments/ agencies from Micro, Small & Medium Enterprises (MSMEs) located in the state	OP	Department Data	Annual	MSME	All Departments				





Target/ Indicator No.	OSIF Indicator	Type of Indicator	Data Source	Periodicity	Lead Department(s)	Aligned Department(s)			
16.6	Develop effective, accountable and transparent institutions at all levels								
16.6.1.s	Percentage of services delivered end to end online against total services provided under Odisha Right to Public Services Act, 2012 etc.	ос	Odisha Right to Public Services Act (ORTPSA)/ Department Data	Real time	All Departments	GA&PG			
16.6.3.s	Percentage of services delivered against applications received within stipulated time frame under Odisha Right to Public Services Act, 2012 etc.	ос	Odisha Right to Public Services Act (ORTPSA)/ Department Data	Real time	All Departments	GA&PG			


Strengthen the means of implementation and revitalize the global partnership for sustainable Development



Inc	arget/ dicator No.	OSIF Indicator	Type of Indicator	Data Source	Periodicity	Lead Department(s)	Aligned Department(s)			
17.	.1	Strengthen domestic resource mobilization, including through international support to developing countries, to improve domestic capacity for tax and other revenue collection								
17.	.1.1	Total government revenue as a percentage of Gross State Domestic Product (GSDP	ОР	State Income Division - DE&S/ State Budget	Annual	Finance	All Departments			









To know more, contact:

SDG Cell, P&C Department, Loka Seva Bhawan

E-mail: sdgcellpnc@gmail.com

Follow us: